# Exploring the Energy, Economic & Environmental Benefits of Insulation Investment and Home Weatherization in New England

Ross Gittell, James D. Carter Professor, UNH Matt Magnusson, M.B.A, UNH Jason Rudokas, NESCAUM Gary Kleiman, NESCAUM

12/5/2008 28th USAEE/IAEE North America Conference New Orleans, LA

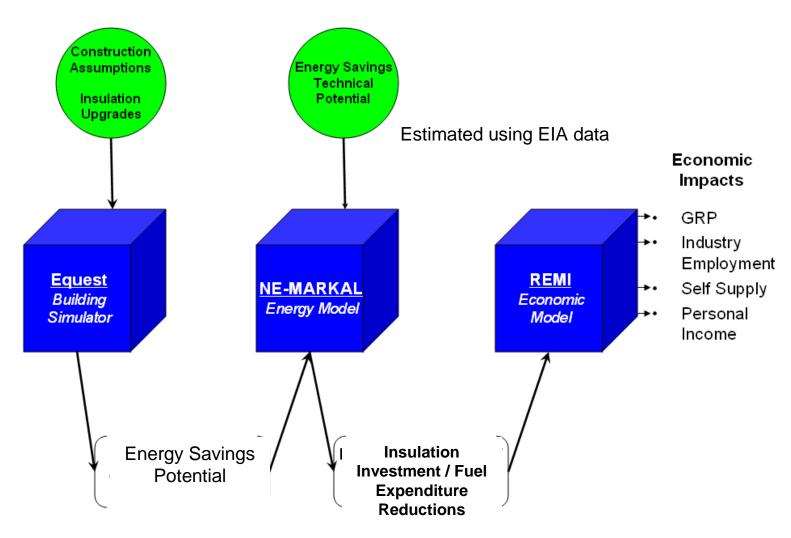
## Presentation Outline

- Overview/Motivation
- Methodology
  - Energy / Economic / Environmental
  - Models and Model Linkages
- Modeling Runs
- Results/Findings

## Why New England?

- Potential for energy savings and economic and environmental benefits in residential heating sector in New England....
  - Cold winters
  - Region's high use of heating fuel
    - 44% of NE households use fuel oil compared to 8% US average
    - NE consumes 18% of the nation's residential fuel oil
  - Relatively old and poorly insulated housing stock
    - At least 15% of the 5.5 million households in New England significantly lack insulation. (Estimated using RECS data, EIA)
      - Significantly Lacking Insulation: Households that reported in the Residential Energy Consumption Survey (EIA) having no insulation, poor insulation, and homes being "too drafty" in the winter.

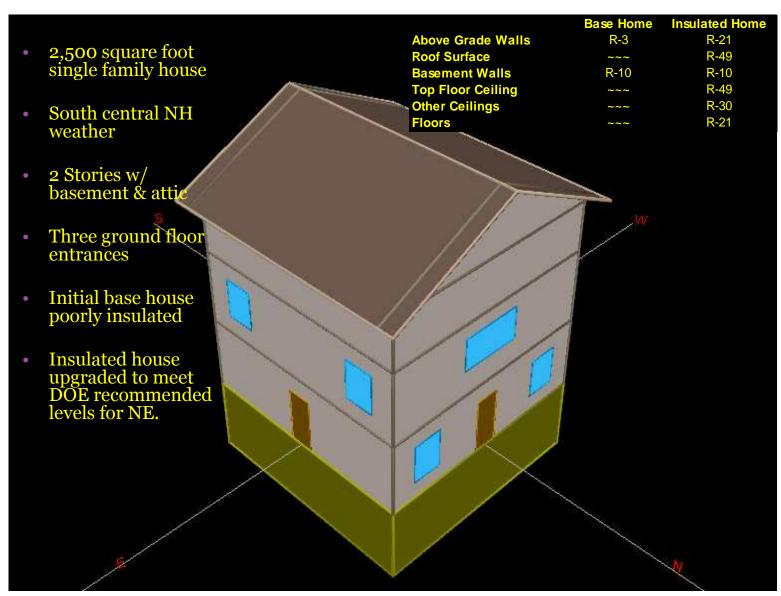
## Energy / Economic / Environmental Modeling



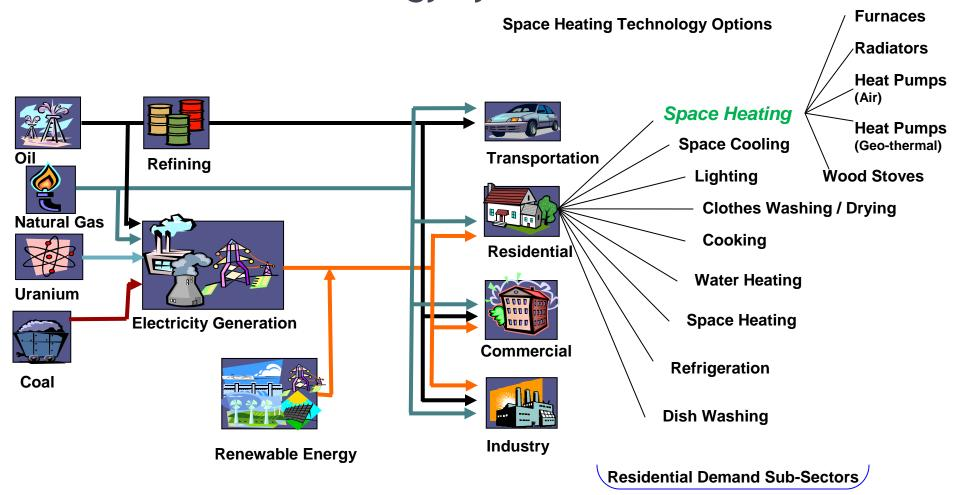
## E-quest Building Simulator Model

- E-Quest is a building simulator which models hourly energy consumption patterns in residential and commercial building types.
  - Consumption is driven by a number of user specified parameters including.
    - Load patterns for lighting, plugs and appliances
    - Thermostat settings
    - Construction design
    - Typical yearly weather patterns
- eQUEST was used to estimate how much energy a poorly insulated 2,500 square foot single family house would save by purchasing the DOE recommended level of insulation for the Northeast climate zone.
- These estimates were used to represent insulation upgrades for poorly insulated homes in NE MARKAL.
  - Range of Insulation Costs(\$2,840 / \$3,500 / \$4,500)
  - **Estimated** the energy saved by upgrading to the DOE recommended level. \$/energy saved

## Housing Modeling Assumptions



#### MARKAL Reference Energy System



## MARKAL Model Characteristics

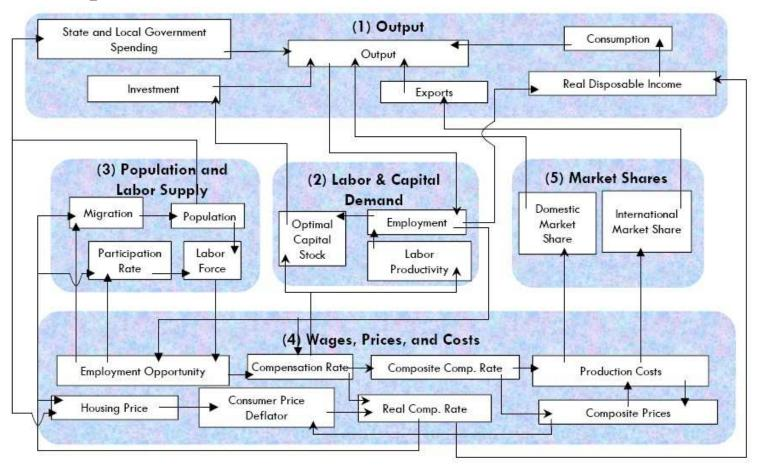
- Encompasses entire energy system from resource extraction through to end-use sectors.
  - End use sectors: Commercial & Residential buildings, Industry and Transportation
- Identifies most cost-effective pattern of resource use and technology deployment over time.
- Level of detail can range from municipality through to entire country, or multi-country to global.
  - NE-MARKAL represents the six northeast states
- Technology rich energy model essence is technology choice among competing technologies.
- Typically run out 20-50 or more years into future.
- Depicts production, trade, transformation and use of energy and materials, and associated emissions, as a Reference Energy System (RES) network

## MARKAL Model Characteristics (Cont.)

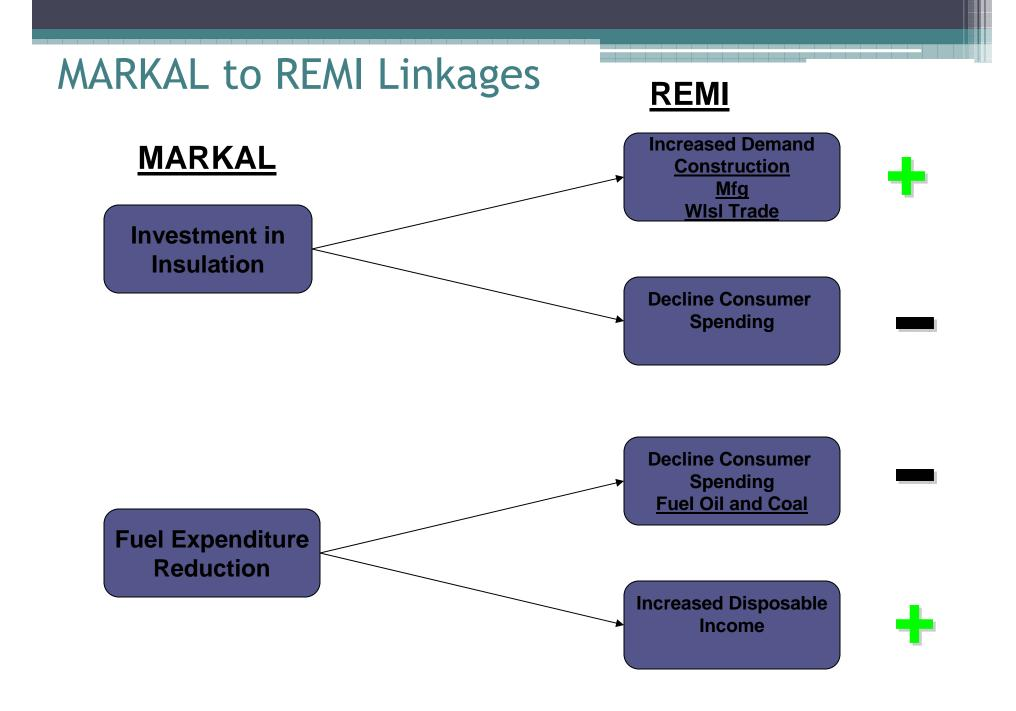
- Provides framework for exploring and evaluating alternative futures, and role of various technologies, trade and policy options.
  - Renewable Portfolio Standard, RGGI, Energy Price Assumptions.....
- Able to interact with other models used to assess regional issues, most notably environmental impacts models, forestry/agriculture models and more detailed econometric models.
- An open and widely accepted approach to both data assumptions and modeling technique.

#### The Economic Model

- A regional economic policy analysis tool (REMI) which provides forecasts of key economic indicators out to 2050.
- Households maximize utility and business maximizes profits.
- REMI explicitly accounts for the cause and effect relationships depicted below



Source: REMI inc.



## **NE-MARKAL Modeling Runs**

- <u>Unconstrained</u> is policy case representing the availability of a low interest loan for insulation purchases. The policy is represented by lowering the implicit discount rate to 3%.
  - Cumulative cap on total investment of 15% of New England's households
  - Least cost optimization determines investment timing
- Runs to consider the interaction between investment patterns and insulation cost estimates.
  - Investment patterns considered:
    - Investment starts high and fades out (<u>High to Low</u>). Cumulative investment still the same as in unconstrained case.
    - Investment ramps up (<u>Low to High</u>). Same cumulative limit.
  - Installed cost of insulation estimates considered:
    - · \$2,840
    - · \$3,500
    - · \$4,500

## NE-MARKAL 2002-2030 Result Summary *Insulation Cost:* \$3,500

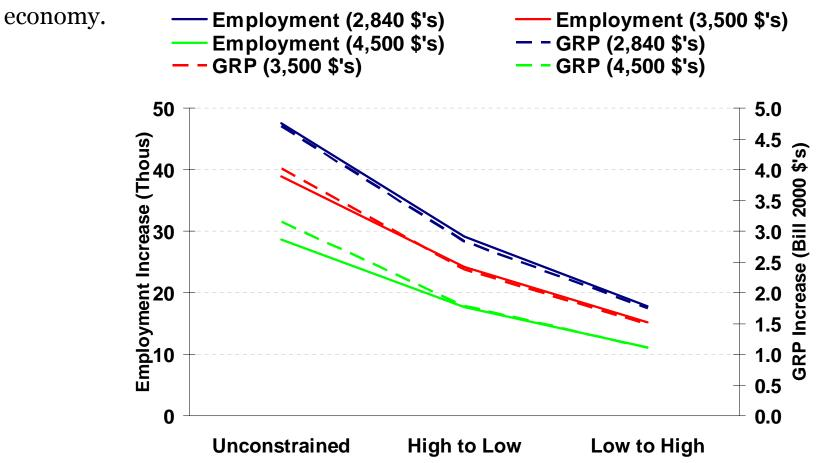
	Residential Fuel Expenditures	Percent Reduction Relative to Reference	Insulation Investment	Savings to Investment Ratio
Reference Case	44			
Unconstrained	38	-13%	3.5	1.5
Low to High	41	-6%	3.9	0.6
High to Low	39	-11%	3.6	1.3

#### Bill 2002\$'s

- In unconstrained case insulation investments are made predominantly in the first 5 years of the modeling time frame leading to the most significant energy savings.
- Savings to investment ratio favorable as investments are made early
  - Unconstrained returns \$1.50 for each dollar invested
  - High to Low returns \$1.30 for each dollar

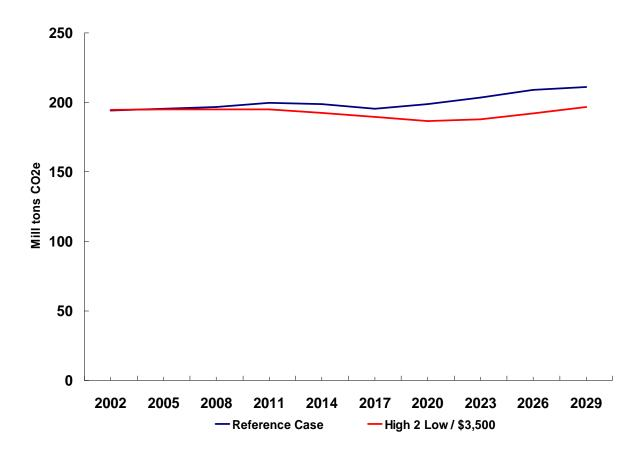
## Net Economic Benefits, 2005-2030

- Consumer cost savings is most significant contributing factor.
- Net Economic Benefit. Less than 1% addition to regional employment and



### New England Carbon Dioxide Emissions Reductions

• Weatherization program reduces 2029 total emissions 7% below the reference case.



## Conclusion/Findings

- Identifying and implementing cost effective energy efficiency strategies can have a positive effect on the environment and the region's economy.
- Exploratory study suggests that "Triple-E" initiatives designed to foster "early" participation have larger benefits on the economy.
- The main economic impacts result from increasing the disposable income of consumers .
- Economic effects will be relatively small and widely distributed
- This can make it difficult to generate strong political support... but the economic value will be positive and can complement environmental and energy benefits

## Questions?